

## **Tunnel lighting**

The lighting systems enable the human eve to adapt quickly to the reduced visibility in tunnels. Emergency exits and stations are fitted with continuous emergency lighting

### Traffic radio

Radio ABC

505

Signs indicate the radio frequency for traffic information. Tune in your radio to the station before entering the tunnel Listen to announcements and follow the instructions given by the tunnel operator.

## Traffic surveillance

If an emergency call comes from inside the tunnel, the images from the camera in that particular section appear automatically on the monitor in the tunnel operator's control room.



**Emergency exits** are clearly marked by appropriate signs and lights. In the event of a fire, always leave your vehicle immediately, and follow emergency lights showing the escape route to the emergency exit. Emergency exits have fireproof and

smokeproof doors.




**Emergency stations** are located in the tunnel at frequent intervals. They are equipped with:

- emergency phones connected to the tunnel control room
- fire extinguishers
- push-button alarms.



There are emergency lanes or lay-bys at regular intervals for vehicles that have broken down. Lay-bys are equipped with emergency stations.







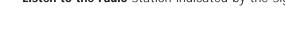
# What to do when you are entering a tunnel

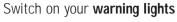
## What to do in the event of breakdown or accident

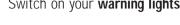




Listen to the radio station indicated by the sign







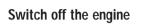


Switch on your **headlights**. Take off your **sunglasses** 

Try to move your vehicle to an emergency lane or lay-by or at least to the hard shoulder



**Obey traffic lights** and signs





**Keep** a safe **distance** from the vehicle in front





Do not overtake if there is only one lane in each direction





**Do not turn** or reverse. **Do not stop**, except in an emergency

Call for help from an emergency station



# What to do in traffic congestion

# What to do if your or another vehicle is on fire





Radio ABC

Switch on your warning lights



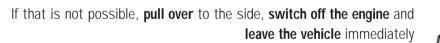
message signs

If your vehicle is on fire, if possible drive out of the tunnel



**Keep your distance**, even if you are moving slowly or have stopped

Follow the instructions given by tunnel officials or obey variable



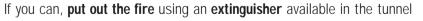


**Switch off your engine**, if the traffic has come to a halt

Call for help from an emergency station



Listen to messages on the radio







Go, as soon as possible, to an emergency exit

If you can, give first aid to injured people





Remember: Check fuel and turn on radio before entering a tunnel!

Remember: Fire and smoke can kill - save your life, not your car!